

SUBJECT	History
LESSON TOPIC	History of the EU
GRADE	17-18 years old
TOOL	Historiana
ΑCTIVITY	Information and activities about the history of the EU



RESOURCES: Information about the history of the EU to present the key events that have shaped the association. Useful links are included in the section 'Resources' of the pedagogical sequence n°4.



Co-funded by the European Union





- 1. Go to the website: historiana.eu
- 2. Click 'Register' and create an account.

Н	1	*	A ¹	1	i
	HISTORICAL	TEACHING & LEARNING	E-ACTIVITY BUILDER	MY HISTORIANA	ABOUT



Historiana offers free historical content, ready to use learning activities, and innovative digital tools made by and for history educators across Europe.

Historical Content → Find your multiperspective resources to teach history beyond borders	Learning activities → Find ideas and ready to use resources for your classroom practice	Activity Builder → Create and share e-Learning activities in your language of choice



 Go to 'E-learning activities' and select the option 'Create an e-learning activity'.









Co-funded by the European Union



2. Customize it: include a title, a description and a picture.



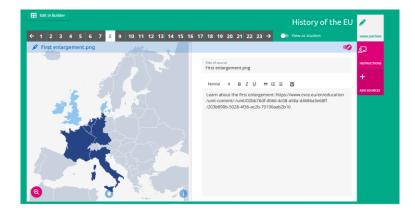
3. Drag the exercises on the top bar and edit them, adding the written information and other materials.





Co-funded by the European Union







4. Add instructions to guide the students.





Co-funded by the European Union

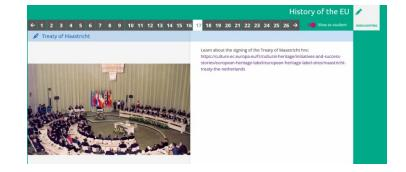


5. Mark 'view as a student' to check the preview.











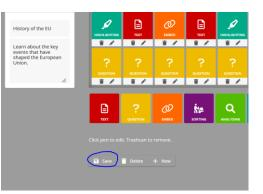
Co-funded by the European Union



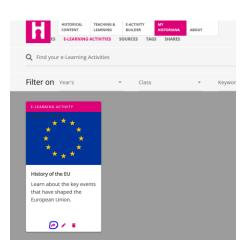


 Revise the blocks created and click 'save'.





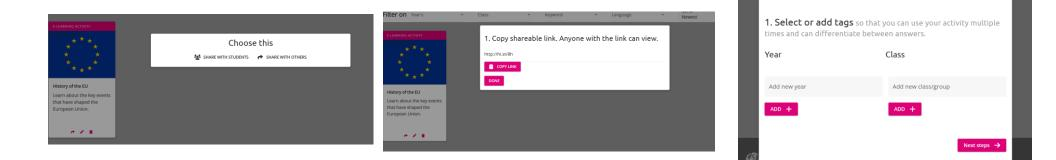
2. Go to your profile and click on the section 'E-learning activities'. Click on the arrow to share:





Co-funded by the European Union







Check the final materials here.

Find more quizzes about the history of the EU here.



Co-funded by the European Union