

EXPLANATORY TOOL SHEET N° 10

E	
V	

SUBJECT

English



LESSON TOPIC

Common idioms



GRADE

15-16 years old



TOOL

Flipgrid



ACTIVITY

Start a conversation including common English idioms



RESOURCES: A list of common English idioms and prompt questions to use in everyday conversations. Useful links are included in the section 'Resources' of the pedagogical sequence n°6.

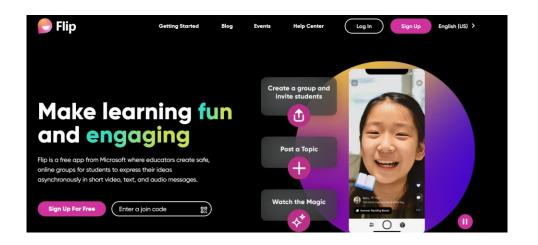


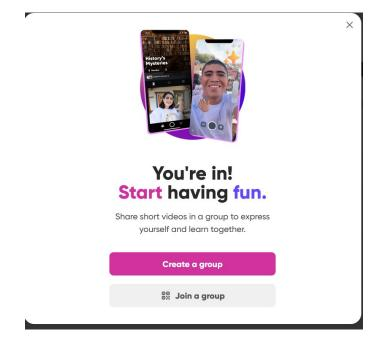




STEPS - GETTING STARTED

- 1. Go to the website: info.flip.com/en-us
- 2. Click 'sign up' and create an account.





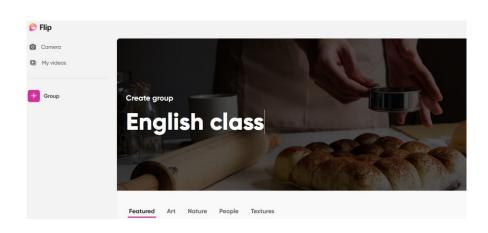


E V

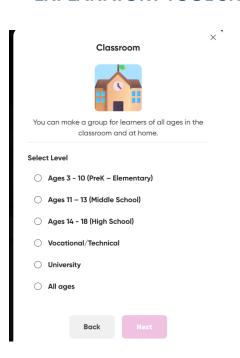
PREPARE THE ACTIVITY

1. Select the option 'Create a group' and click on 'create a classroom'.

2. Write the name of your group and add a picture.



EXPLANATORY TOOL SHEET N° 10



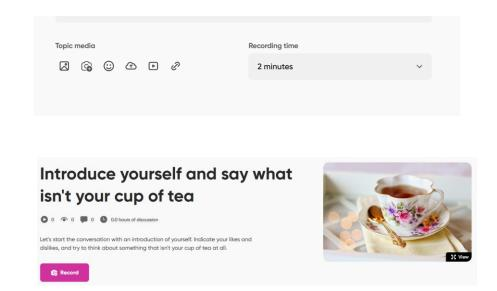




EXPLANATORY TOOL SHEET N° 10

3. Click the button + and add a topic. Include the title, the description, and multimedia and select the recording time.















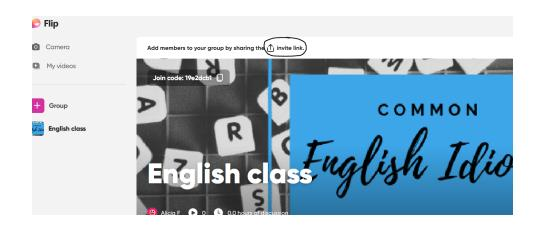


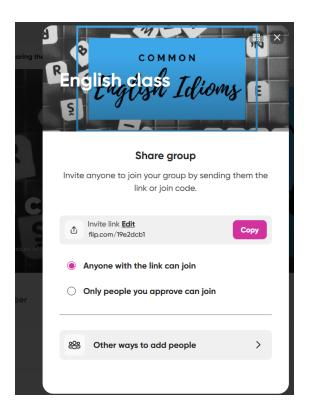
EXPLANATORY TOOL SHEET N° 10



SAVE AND PUBLISH

1. Share the link with your students.







ADDITIONAL INFORMATION

Check the final exercise here (join with the code 19e2dcb1 or with your email).